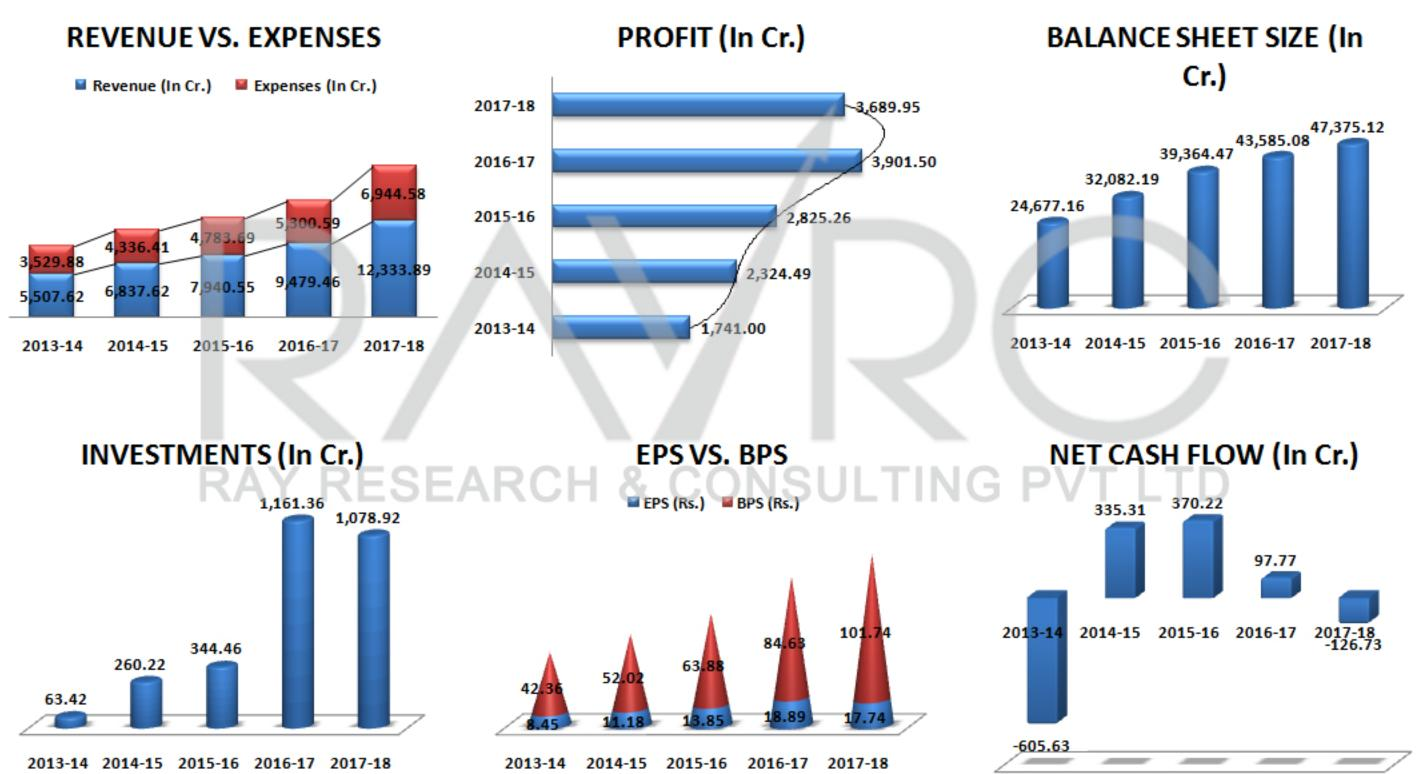
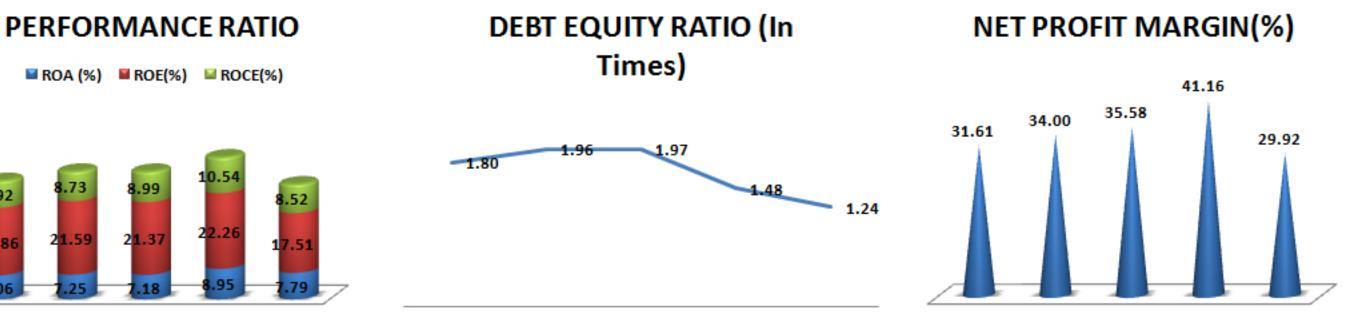
# **ADANI PORTS AND SPECIAL ECONOMIC ZONE**

#### **1 YEAR SHARE PRICE TREND COMPANY DETAILS** SHAREHOLDING PATTERN INDUSTRY - PORT & SHIPPING 500 1.66% Promoter & Promoter Group 450 400 INCORPORATED - 1998 350 300 14.67% Foreign Portfolio Investors •HEADQUARTER- AHMEDABAD, INDIA 250 200 150 BSE/NSE CODE: 532921/ADANIPORTS 21.37% 100 62.30% Mutual fund 50 MARKET CAP-Rs.84,059.93Cr. 0 28-00-11 28:111:17 28:5ep.1 28.Nov.17 28.Dec.1 28-181-18 28.Feb.18 28:Nat-18 28:APT-18 28.May 18 28-1417-18 28-AUE17 •TURNOVER-Rs. 11,322.96 Cr. Others CAGR IN REVENUE (5 YR)- 17.50%.

## **FINANCIAL HIGHLIGHTS**

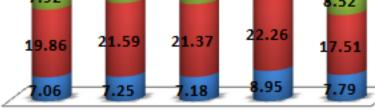


### **FINANCIAL RATIO**



#### 2013-14 2014-15 2015-16 2016-17 2017-18

2013-14 2014-15 2015-16 2016-17 2017-18



2013-14 2014-15 2015-16 2016-17 2017-18