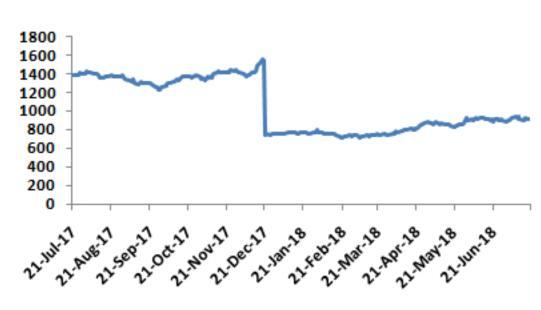
# MAHINDRA & MAHINDRA LTD.

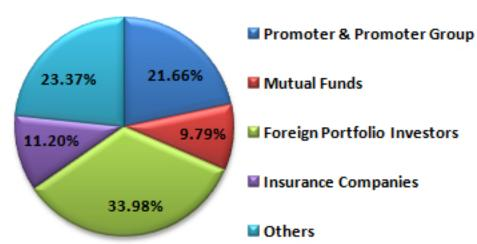
### **KEY POINTS**

- •INCORPORATED-1945
- HEADQUARTERS-MUMBAI, INDIA
- MARKET CAP- Rs. 113,074.58 Cr.
- NET WORTH- Rs. 36,775.19 Cr.
- TURNOVER- Rs. 93,264.77 Cr
- CAGR IN REVENUE (5 yr) 4.73%

### 1 YEAR SHARE PRICE TREND

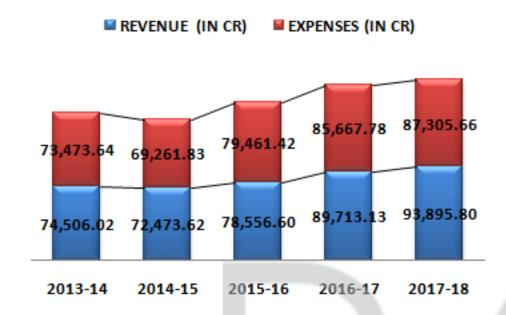


### SHAREHOLDING PATTERN



## **FINANCIAL HIGHLIGHTS**

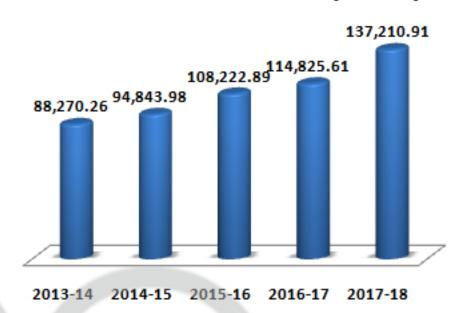
#### REVENUE VS. EXPENSES



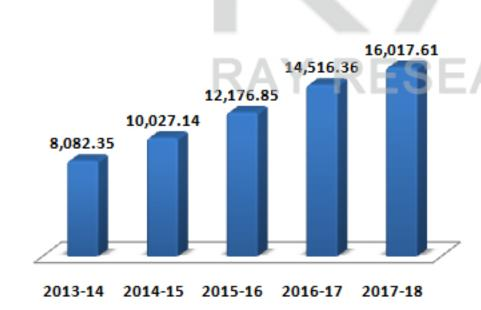
# PROFIT (IN CR)



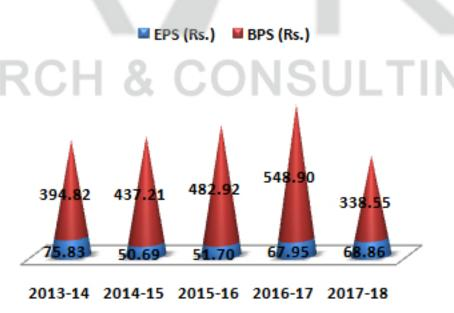
BALANCE SHEET SIZE (IN CR)



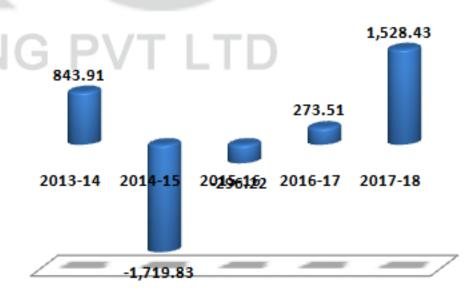
**INVESTMENTS (IN CR)** 



**EPS VS. BPS** 

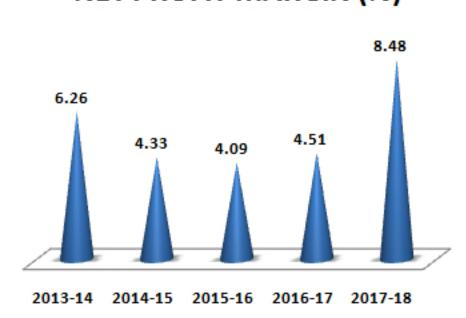


**NET CASH FLOW (IN CR)** 

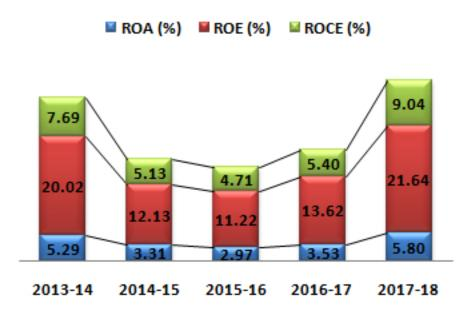


## **FINANCIAL RATIO**

### NET PROFIT MARGIN (%)



#### **PERFORMANCE RATIO**



#### **DEBT EQUITY RATIO (IN TIMES)**

